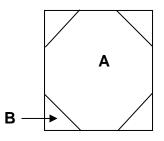
LQG Auction / Lottery Block Bonanza SNOWBALL I-SPY BLOCK – DUE NOVEMBER 18, 2019

You can make <u>one</u> block for auction **OR** you can make <u>two blocks</u> and be eligible for the lottery block drawing! The drawing to win the second set of blocks will be held during the Guild meeting on the night of the block due date.

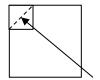
►►►► Clean out some of those scraps of FUN fabrics!! 4444

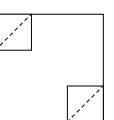
November 18,2019 at the Guild meeting.		
I SPY Snowball ($6 \frac{1}{2}$ " x $6 \frac{1}{2}$ ") with seam allowances (6 " x 6 ") finished		
(6 $\frac{1}{2}$ " x 6 $\frac{1}{2}$ ") with seam allowances		
(6" x 6") finished		
Conversational or novelty print for center, white or off-white for corners		
white or off-white for corners		

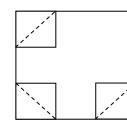


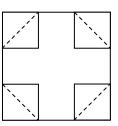
Cutting Instructions:				
Piece	Number to Cut	Size	Fabric Color / Type	
А	1	6 ½ " square	Conversational or novelty print	
В	4	2 ½ " squares	White or Off-White	

Sew	Sewing Instructions:				
1.	Align $2\frac{1}{2}$ " square (B) on corner of 6 $\frac{1}{2}$ " square (A) – right sides together. Sew from corner to corner of square B.				
2.	Trim fabric leaving a ¼" seam.				
3.	Repeat on each corner.				









Sewing Line